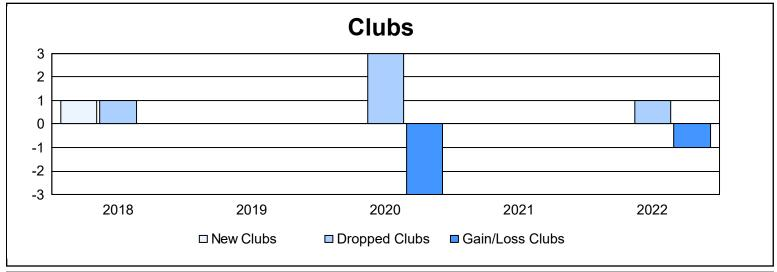
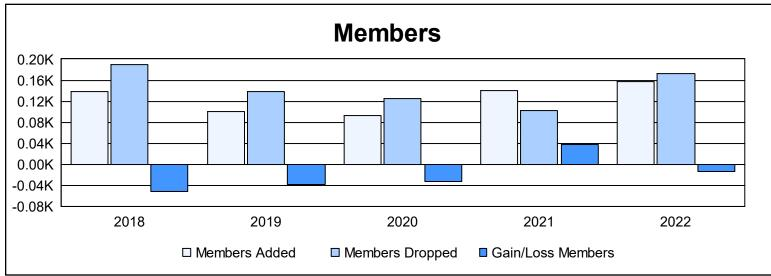
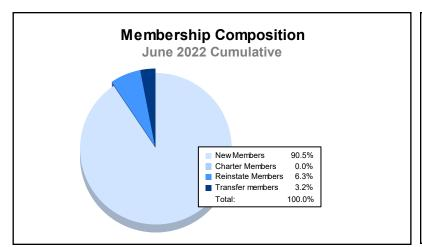
District 11 A2

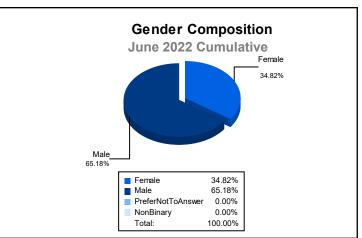
As of June 2022 Cumulative

Year	New Clubs	Dropped Clubs	Gain/ Loss Clubs	New Members	Charter Members	Reinstate Members	Transfer Members	Total Member Added	Total Members Dropped	Gain/ Loss Members
2017-2018	1	1	0	84	26	10	18	138	190	-52
2018-2019	0	0	0	84	2	13	1	100	138	-38
2019-2020	0	3	-3	79	1	8	4	92	125	-33
2020-2021	0	0	0	130	1	4	5	140	103	37
2021-2022	0	1	-1	143	0	10	5	158	172	-14
Average	0	1	-1	104	6	9	7	126	146	-20









MBR0065 Page 2 of 2 10/11/2022 7:46:39AM